



PRODUCT GUIDE



Shutter Collection

YOUR HOME IS YOUR OWN
PERSONAL RETREAT. ADORN IT WITH
THE BEAUTY AND ELEGANCE OF THE
PLY GEM SHUTTER COLLECTION.

QUALITY SHUTTERS FOR ANY HOME

Our shutters are built to look as good as your home - whether it's brick, stone, vinyl siding, stucco or wood.

VIRTUALLY MAINTENANCE-FREE

Ply Gem shutters keep their stylish form and vibrant color for the life of the home and are virtually maintenance-free. Our advanced UV stabilizers and tough acrylic coating minimize the effects of sun, rain and wind.

INDUSTRY LEADING WARRANTY

All of our shutters are built to last a lifetime, and will not split, crack, peel or excessively fade. In fact, we feel so strongly about our quality that we offer a limited lifetime warranty on all of our shutters.

A STYLE & COLOR FOR YOU

You can choose from classic styles such as louvered, raised panel, and board & batten in 22 colors to create the ideal accents for the home. When styles change, you can repaint our durable factory finish with latex paint.

VARIETY OF SIZES TO FIT YOUR WINDOWS

Louvered, raised panel and board & batten shutters come in a wide variety of standard heights and widths to fit virtually any window.

Shutter Color Selection & Styles*



*Due to printing limitations color representations may not be exact.



BOARD & BATTEN SHUTTERS

Open or closed, board & batten style shutters add a rustic look to any home and are perfect for a variety of design styles, from country to craftsman.

Board & Batten 3-Board Closed Shutters



LOUVERED SHUTTERS

Steeped in the traditions of American history, our louvered shutters add an elegant touch to your home.

Louvered Panel Shutters with Arched Tops



RAISED PANEL SHUTTERS

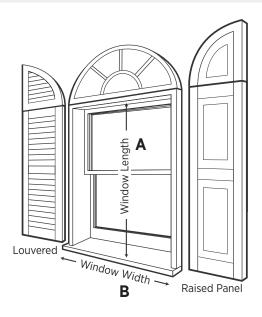
Raised panel shutters evoke the unique, turn-of-thecentury charm of the grand homes of the South, but with a contemporary richness and style.

Raised Panel Shutters with Arched Tops

Ply Gem Shutter Collection

Our shutters make it easy to achieve the finished look you want. Simply, choose the color, style and size. It's as easy as 1,2,3.

- 1 Select the color that complements your home's exterior.
- 2 Choose the style that best suits your personality. Add an arch top or transom top extensions for added height and elegance.
- 3 Determine the size that fits your windows by measuring the Length (A) and Width (B). Consult a Ply Gem Specification Guide for complete size availability.

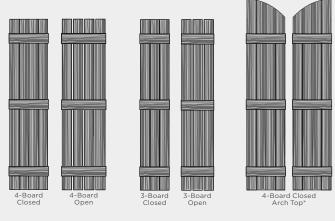


DECORATIVE HOOKS & HINGES

Our decorative hinges and tiebacks complete the look of traditional working shutters – without the maintenance.



BOARD & BATTEN



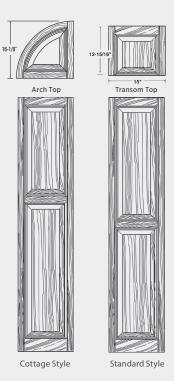
Shutters up to 51" length have two horizontal boards. Shutters 55" and longer have three horizontal boards. *Available in 4-Board Closed, 57" length only.

LOUVERED



Standard Style

RAISED PANEL



ELEGANT ARCHED TOPS

Our arched tops add height and elegance to the shutter's appearance. Available for our 15" Raised Panel and Louvered standard shutters, these extensions give an added look of richness to the home's exterior.



THE TOTAL DESIGNED EXTERIOR

The Ply Gem portfolio of brands and product lines delivers the industry's most comprehensive portfolio of designed exterior solutions—all meant to work together seamlessly to elevate curb appeal and provide enduring beauty to homes.







SIDING

WINDOWS

SHUTTERS







STONE VENEER

FENCE & RAILING

PATIO DOORS







TRIM

METAL

ACCESSORIES

We reserve the right to alter, modify or delete items from time to time without notice. Due to printing limitations, colors may not be exactly as shown. Contact your distributor or sales representative for actual product and color samples.

PLYGEM.COM 5020 Weston Parkway, Cary, NC 27513