




MAKE MORE POSSIBLE.





CEDAR DISCOVERY® AUTHENTIC SHAKE & SHINGLE SIDING

Mastic Cedar Discovery premium shake and shingle vinyl siding includes a double-thick nail hem design to hold tight in the highest winds. Beautifully textured to resemble real wood, these siding panels can be used as an accent or across a full home for a natural look.



CEDAR DISCOVERY **PROFILES**



HAND-SPLIT SHAKE Rich, realistic texture and deep random grooves replicate the beautifully rustic look of real cedar shakes.

HS



PERFECTION SHINGLE DOUBLE 7" Random gaps and a refreshed, realistic rough cedar-grain texture replicate the natural appearance of real cedar shingles.

D7

Т5

PERFECTION SHINGLE TRIPLE 5" Random gaps and a cedar-grain texture replicate the look of real cedar shingles.



HR

HALF-ROUND

A beautiful accent for neo-traditional homes, our Half-Round features a rough cedar-grain texture and a distinct scalloped edge.

CEDAR DISCOVERY COLOR KEY

LIGHT COLORS	HS	D7	Т5	HR
Almond	•	•		
Cameo		•	•	
Classic Cream		•		•
Colonial Yellow		•	•	
Desert Sand	•	•	•	
Linen	•	•	•	
Sage	•	•	•	
Sandtone	•	•	•	
Silver Grey	•	•	•	
Tuscan Olive	•	•	•	
Victorian Grey	•	•	•	
Wicker	•	•	•	•
White	•	•	•	•
	I			I

CLASSIC COLORS	HS	D7	Т5	HR
Corn Silk	•	•		
Everest	•	•	•	•
Harbor Grey	•	•	•	•
Pebblestone Clay	•	•	•	•
Scottish Thistle	•	•	•	

PREMIUM CEDAR COLORS	HS	D7	Т5	HR
Cape Grey	•	•	•	
Cedar	•	•	•	
Red Cedar	•	•	•	
Timber	•	•		
Walnut	•	•		

DEEP COLORS	HS	D7	Т5	HR
Autumn Harvest	•	•	•	
Deep Granite	•	•	•	•
English Wedgewood	•	•	•	
Lakeshore Fern	•	•	•	•
Misty Shadow	•	•	•	
Montana Suede	•	•	•	
Portsmouth Blue	•	•		
Quiet Willow	•	•	٠	
Rugged Canyon	•	•	٠	
Russet Red	•	•	٠	•
Terra Cotta	•	•		

PREMIUM DEEP COLORS*	HS	D7	Т5	HR
Alpine Forest	•	•	•	
Brandy Wood	•	•	•	
Deep Cavern	•	•	•	
Natural Slate	•	•	•	
Newport Bay	•	•	•	
Red Brick	•	•	•	
Rock Harbor	•	•	•	
Whispering Timber	•	•	•	
Woodland Retreat	•	•	•	

*SolarDefense Vinyl Siding Color Match

THE PERFECT CORNER POST[™]

Perfectly matches the texture and color of Cedar Discovery Hand-Split Shakes and Double 7" and Triple 5" Perfection Shingles.



PERFECT CORNER™ CORNER POST





to perfectly match Cedar Discovery shakes and shingles.

Due to printing limitations, colors may not be exactly as shown. Refer to actual sample and color chips for best match. TRADITIONAL CORNER POST

ि िि L

2

CONTINUOUS LOCKING SYSTEM.

Our exclusive, continuous, snap-in locking system runs the entire length of the panel — and provides up to twice as much support as less reliable "tab-type" systems.





1

SURE POSITION LAPPING GAUGE™

Helps ensure perfect panel-to-panel alignment and lapping regardless of temperature extremes during installation.





3

SPEEDY, ACCURATE & SECURE INSTALLATION.

Combined with our patented double-thick nail hem, this unbeatable combination provides greater stability and a stronger anchoring surface. The panel mounts securely to the wall, achieving maximum wind resistance.




Slide-in system makes side-to-side locking virtually error-proof for the most secure installation.





SIDE FLANGE WITH NAIL SLOT

Yet another point of engagement that helps ensure a professional, seamless appearance.





WIND VELOCITY – RATED UP TO 218 MPH*



Standard Wind Load Design Pressure (DP) of 114 PSF and can resist a Wind Velocity of up to 218 mph. (Varies by panel – see specification guide for full detail.)



FLEX = EASIER INSTALLATION

Panels flex to ease installation in tight places – helps ensure a perfect fit and professional finish.



BREATHE EASY

Cutting does not produce harmful silica dust — silica dust can cause lung disease



SUSTAINABLE

Crafted of readily available natural materials — our vinyl siding is safe, sustainable and recyclable





*Tested in accordance with ATM D5206. Wind velocity rating will vary depending on specific code region and construction method. Refer to local building codes. Example wind velocity for 114 PSF is 218 mph Zone B at 30' building height.



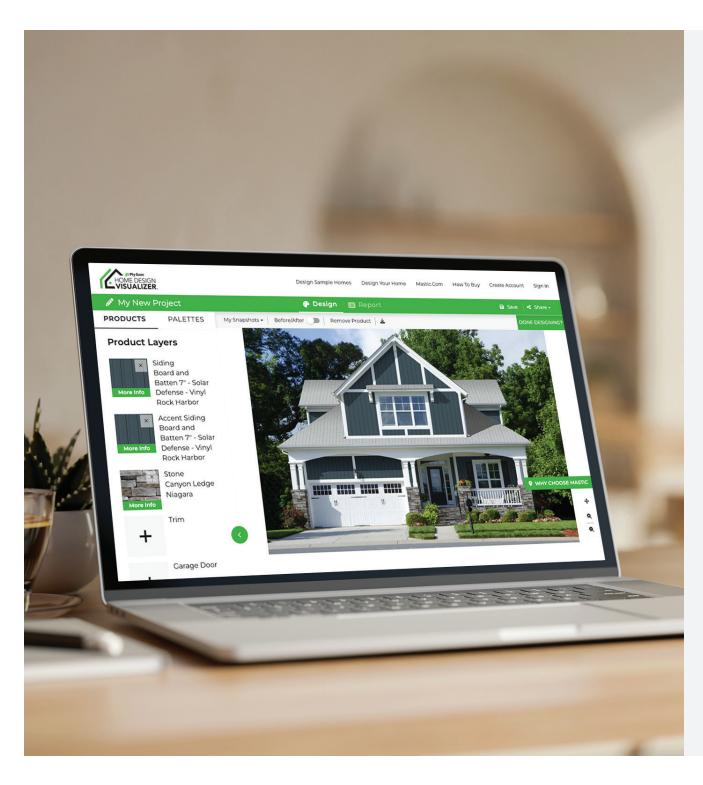
PART OF THE **PlyGem**^{*} PORTFOLIO OF TOTAL DESIGNED EXTERIORS



RAILING

DOORS

VENEER





VISUALIZE YOUR TRANSFORMATION

Are you ready to see what's possible for your home? With our Ply Gem[®] Home Design Visualizer tool, it's easy to begin designing your dream home. Bring your vision to life at **mastic.com/visualizer**.

GET STARTED

Simply snap a photo and go, or jump-start your imagination with some of our sample homes.

ADD COLOR + VISUALIZE

Explore expert insights on color and accents that will broaden your perspective on what's possible with your home exterior.



MAKE MORE POSSIBLE.

Mastic by Ply Gem is backed by the resources and reach of Cornerstone Building Brands, the nation's largest manufacturer of exterior building products, and supported by a team of dedicated professionals who provide an unrivaled level of experience and expertise to our nationwide network of distributors.







We reserve the right to alter, modify or delete items from time to time without notice. Due to printing limitations, colors may not be exactly as shown. Contact your distributor or sales representative for actual product and color samples.

© 2025 Mastic Home Exteriors Inc, part of **Cornerstone Building Brands**, Inc. ALL RIGHTS RESERVED. 7601094011101/RevF/MS/IMG/0325

MASTIC.COM | 800-962-6973 5020 Weston Parkway, Cary, NC 27513

//Ply Gem[®]